

Information on accessing Retrofit learning

2 Training Needs Assessments for Individual Knowledge & Corporate Capability


What is the difference?

An Individual Assessment
= What do you know about?

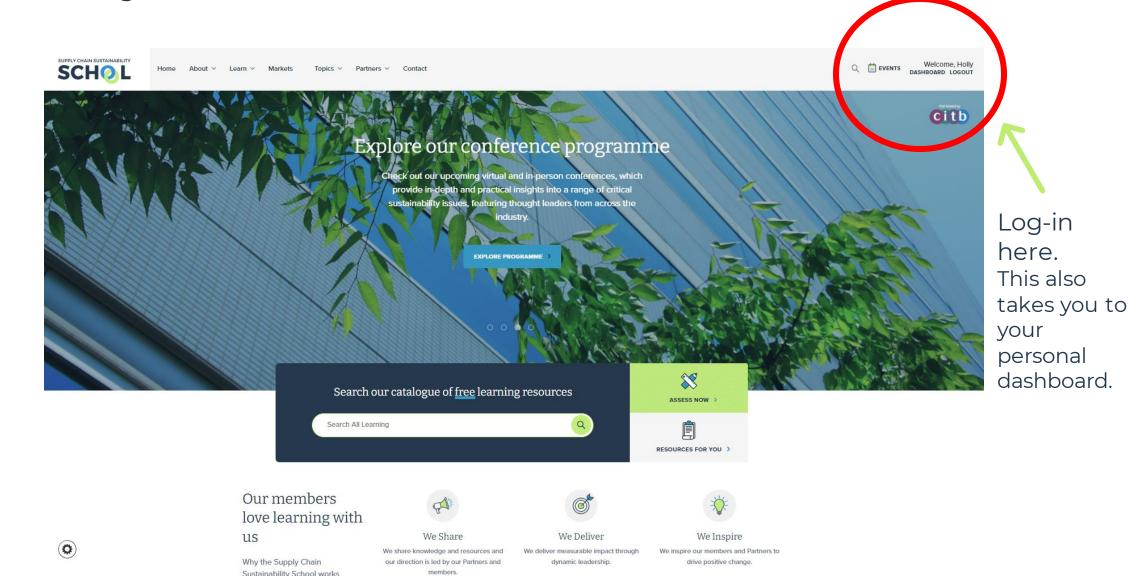
Your answers will provide you with a bespoke learning plan based on what you need to know.

A company assessment – corporate capability
= What can your business **do**?

Your answers will provide you with an action plan of what to do next.



Before we start; log in to the School



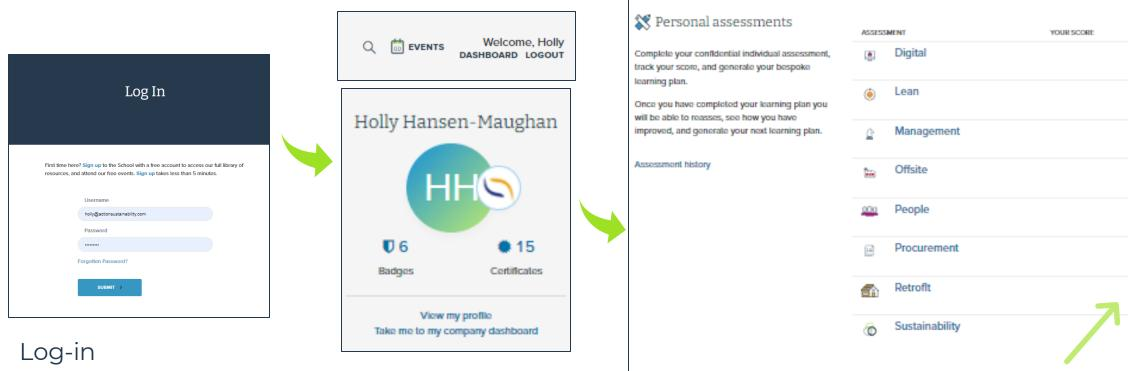
Your individual knowledge assessment

Direct link to the individual assessment <u>here</u>. If not using the link, follow the steps.

BASELINE

ASSESS >

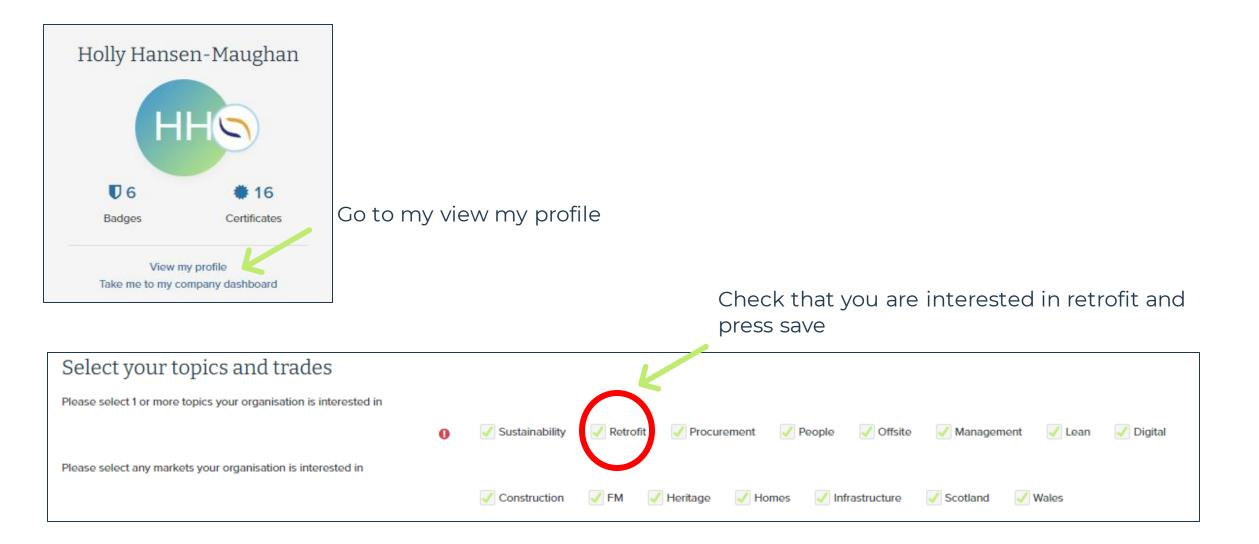
Find the Retrofit Assessment and get started through your dashboard



Click your name and be taken to your dashboard

If the retrofit assessment is there, press assess.

If the retrofit assessment is not already on your dashboard. Then;

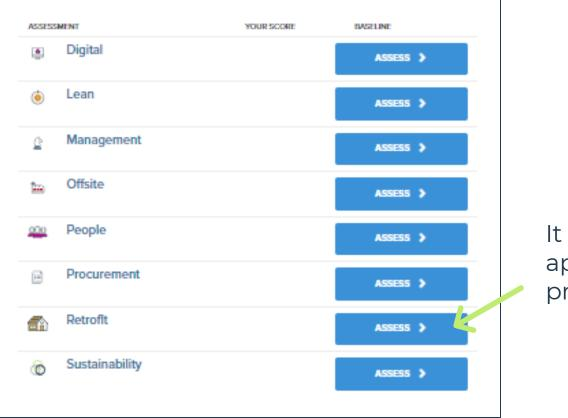


💸 Personal assessments

Complete your confidential individual assessment, track your score, and generate your bespoke learning plan.

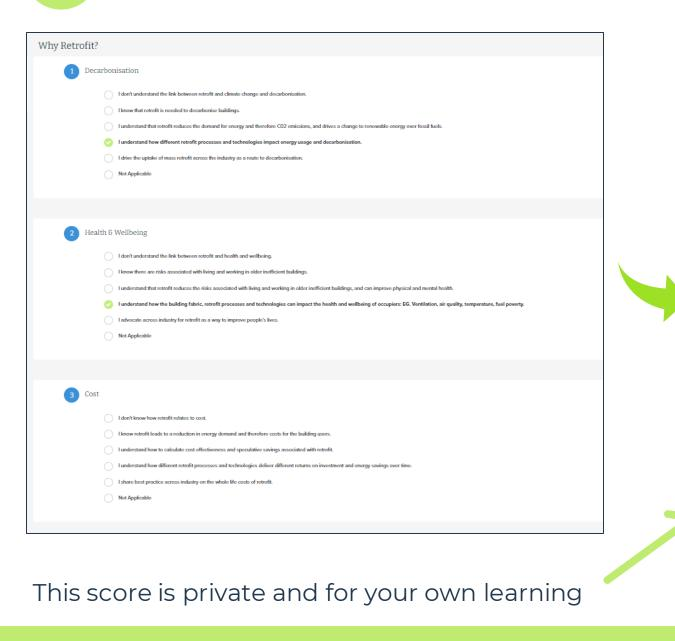
Once you have completed your learning plan you will be able to reasses, see how you have improved, and generate your next learning plan.

Assessment history

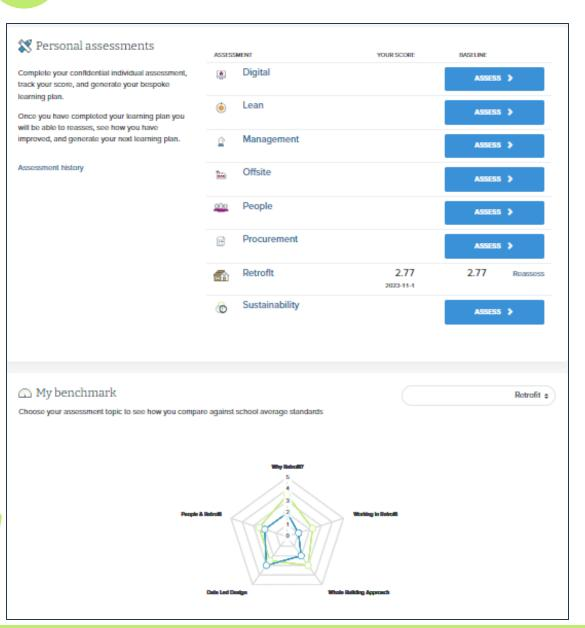


It will then appear, then press assess.

Complete the assessment

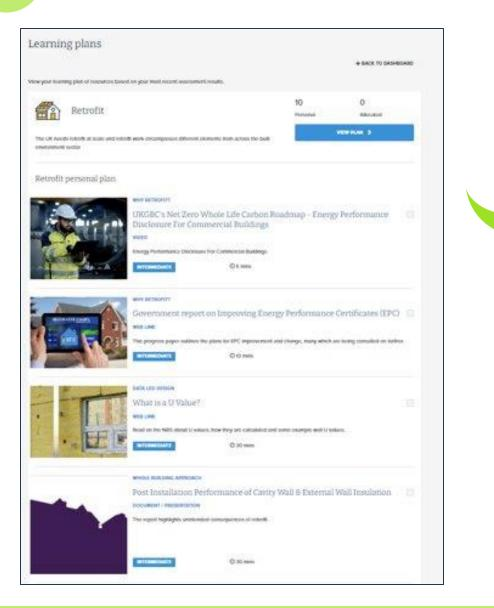


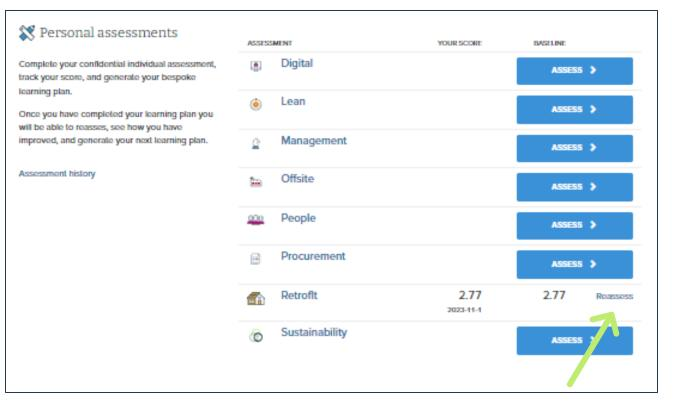
3 See how you score



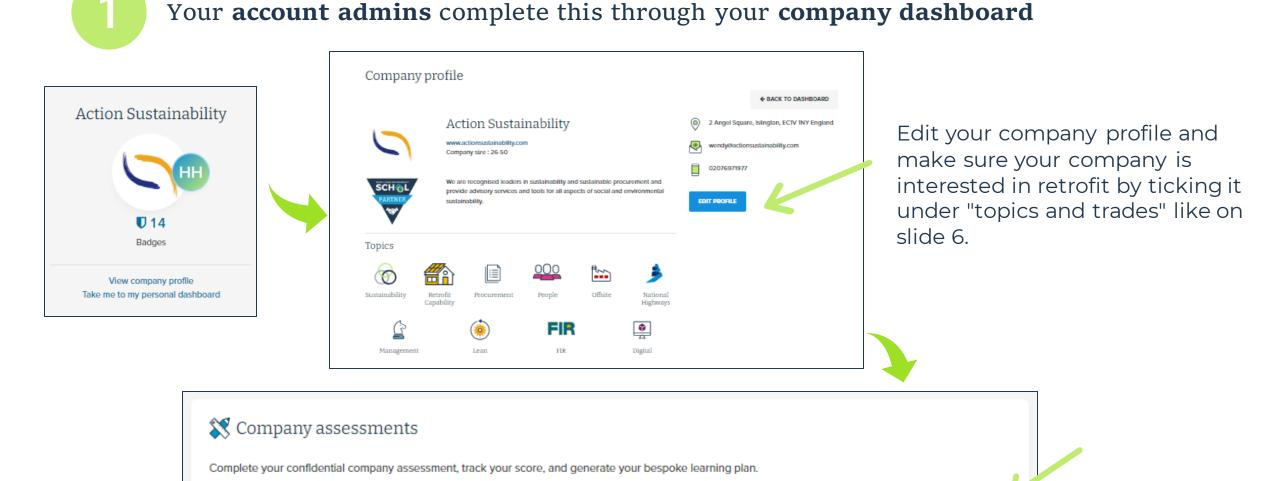
Complete your learning plan







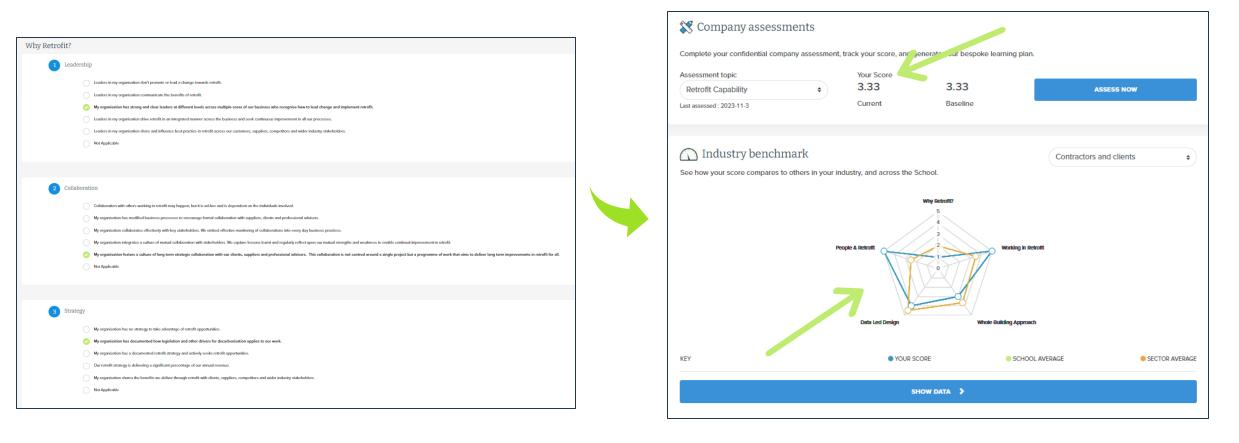
Your organisations capability - the company assessment



Your Score			
Current	Baseline	ASSESS NOW	





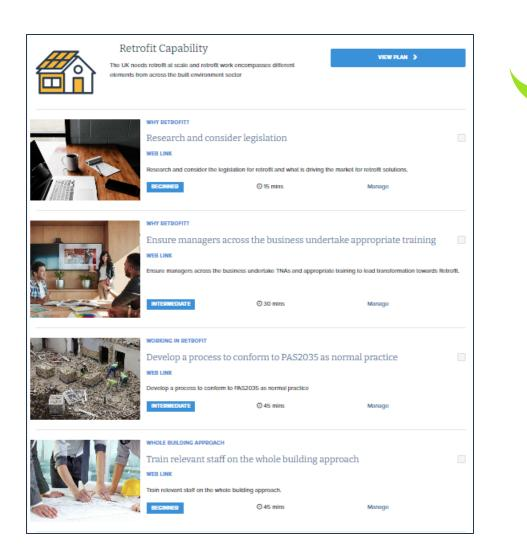


This score is just for your company to see and use to improve.

Complete your action plan



Last assessed : 2023-11-3



💸 Company assessme	ents			
Complete your confidential company	y assessment, t	rack your score, and go	enerale your bespoke learning plar	n.
Assessment topic		Your Score		
Retrofit Capability	•	3.33	3.33	AS

SESS NOW



E-learning

6 new modules that can be done individually or as a series. These include:

- Animations
- Partner Videos
- Activities
- Quizzes



When you complete this e-learning you will receive a CPD certificate which will be logged on your dashboard.

All 6 Modules are now in this Learning Pathway – Retrofit E-Learning Series

This one link will allow anyone to enrol and complete all 6.

Or you can go to the modules individually and complete them. Information and direct links in the following slides.





The Business Case for Retrofit

What is retrofit?

Why do we need to retrofit?

What are its impacts?

SUPPLY CHAIN SUSTAINABILITY Module 2: SCHOL Standards for Retrofit

What do I need to consider when working in retrofit?

What are PAS2030, PAS2035 and PAS2038?

The key principles, processes and roles that drive quality



Standards for Retrofit

Whole Building Approach

Why do we need to think of buildings in their entirety?

What fabric interventions are there?

What systems and services are used?



Module 3: Whole Building Approach





Why is carbon a standout issue in retrofit?

Where are operational and embodied carbon present?

What are the business drivers around this?



- How do we use good data in retrofit?
- What do we calculate the performance gap?

An introduction to building physics

SCHOL

Carbon & Retrofit

Module 5:



Carbon and Retrofit

People and Retrofit

Why are people central to retrofit?

How, and why, do we engage residents?

Scenario mapping and sequencing

ノノノ

SUPPLY CHAIN SUSTAINABILITY Module 6: **People and Retrofit**



A programme of training

Throughout 2024, we will run a series of training events as part of the retrofit programme. These sessions are shaped by the requests of the retrofit partners.

12 workshops

(2 hour in-depth sessions with experts)

12 webinars (1 hour long case studies and deep dives)

4 virtual conferences

(multiple parties showcasing learnings)



These have limited spaces!

<u>Click here to browse the latest training sessions, sign up</u> to them and share them.